LQX12

12 mm Miniature Diaphragm Isolation Valve



Typical Applications

- Clinical Diagnostics Instrumentation
- Hematology
- Automated Slide Stainers
- DNA/RNA Synthesis
- Environmental Analyzers
- VOC/TOC

LQX12 is a high-performance 2-way and 3-way universal isolated diaphragm valve. This highly flexible design is 12 mm wide and offers two different elastomer options. LQX12 supports the pressure and flow requirements needed by today's analytical, bio-analytical, and clinical diagnostic OEMs.

Features

- EPDM or FFKM elastomers for particulate tolerance and reliability in a wide range of liquid media
- 100% tested leak rate ensures a tight seal on every valve
- 12 mm width allows for reduced system sizes and efficient packaging
- Designed to be manifold mounted side-to-side on 12 mm centers
- Low internal unswept volume to minimize carryover and cross-contamination
- Secure electrical termination to female connectors with friction-locked latching electrical connection
- Optional 1/4-28 ported sub-base for stand alone operation or testing
- RoHS compliant



Product Specifications

Physical Properties

•	ı_	т.	 т	 	

Diaphragm Rocker Isolation Valve

Valve Configuration:

3-Way Universal

2-Way Normally Closed

Media: Liquids

Operating Environment:

32 to 122°F (0 to 50°C)

Storage Temperature:

-40 to 158°F (-40 to 70°C)

Dimensions:

Width: 0.47" (12 mm) Height: 1.57" (39.88 mm) Length: 1.16" (29.46 mm)

Weight:

Face seal: 0.86 oz (24.7 g) with 1/4-28 sub-base 1.1 oz (31.7g)

Porting:

Face seal, 1/4-28 sub-base

Internal Volume (µL):

32 manifold interface 61.5 with sub base manifold

Electrical

Voltage (VDC):

12 and 24 VDC ± 5%

Power (Watts): 2.0 Max

24V 12V 162 76

316

Resistance (Ohm): 74.2

(Ω±5% @ 70°F, 21.1°C)

Connections:

Current (mA):

2.54 mm pitch male pins

18" (46 cm) Lead Wire Connector

Assembly

(Accessory, see ordering info.)

Wetted Materials

Seals:

EPDM or FFKM

Body:

PEEK (polyetheretherketone)

Manifold:

PEEK (polyetheretherketone)

See Chemical Compatibility Page Consult factory for other options

Performance Characteristics

Operating Pressure/

Orifice Diameters:

Vacuum - 40 psi (2.8 bar), EPDM Vacuum - 50 psi (3.4 bar), FFKM

0.040" (1.02 mm)

Proof Pressure:

100 psig (6.9 bar)

Leak Rate:

Bubble Tight

Response Time:

20 ms maximum closed - open

Recommended Filtration:

40 micron

Reliability*:

Life Cycle Rating of 10 million (EPDM [pressure and vacuum] and FFKM [pressure])

Life Cycle Rating of 5 million (FFKM [vacuum])

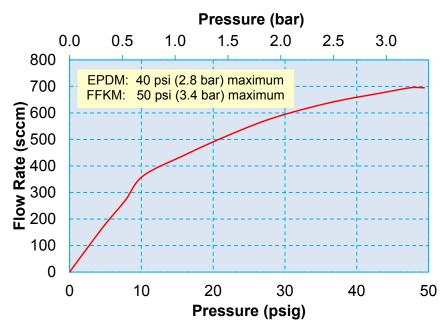
*Application dependent



Typical Flow Curve

All Models Orifice: 0.040" (1.02 mm)

(Tested w/water 24° C)



Electrical Interface



Male Pins



Wire Leads*
18" (46 cm)
*Custom lead length available.

Liquid Interface



1/4" - 28 Ports (Threaded Connector)



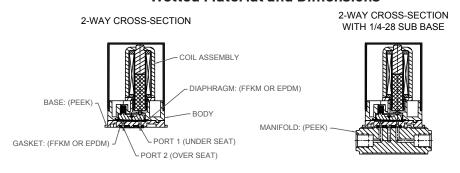
Face Seal (Manifold Mount)



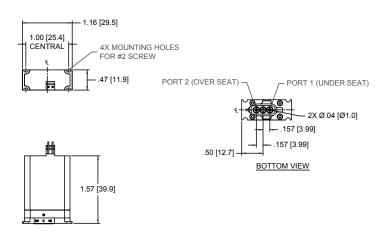
Mechanical Integration

Dimensions

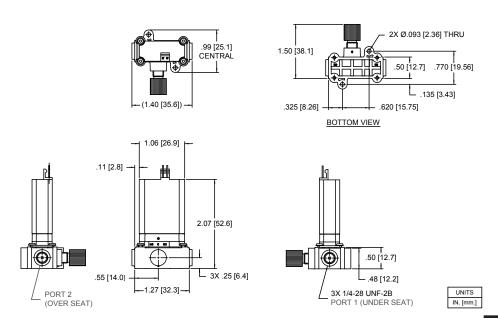
LQX 12: 2 -Way Cross Section Wetted Material and Dimensions



DIMENSIONS: 2-WAY FACE SEAL



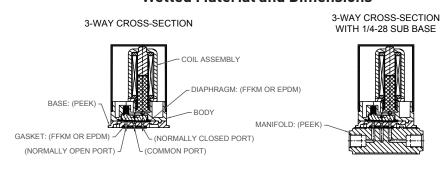
2-WAY MANIFOLD 1/4-28 SUB BASE



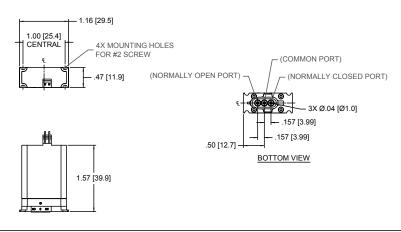


Mechanical Integration Dimensions

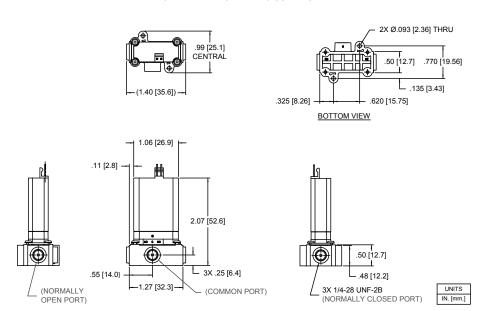
LQX 12: 3 -Way Cross Section Wetted Material and Dimensions



DIMENSIONS: 3-WAY FACE SEAL



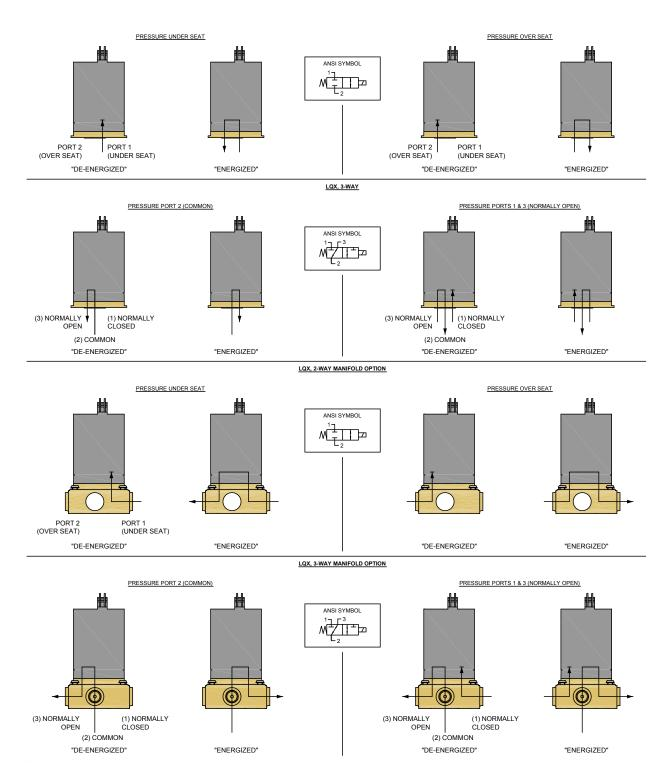
3-WAY MANIFOLD 1/4-28 SUB BASE





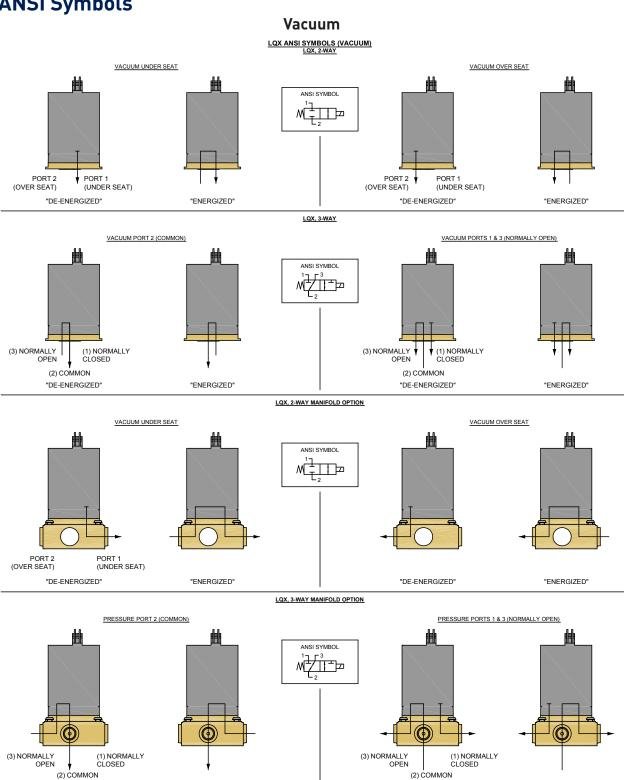
ANSI Symbols

Pressure





ANSI Symbols



"DE-ENERGIZED"

"ENERGIZED"



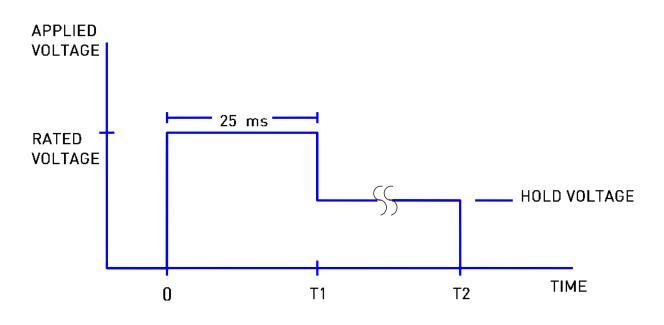
"DE-ENERGIZED"

"ENERGIZED"

Hit and Hold Specifications

Hit and Hold is a method for driving valves that can be used to reduce power consumption and heat generation while maintaining valve performance specifications. The valve is "hit" with the full rated voltage for some time period to open it (T1 in the graph) and then "held" open with substantially reduced voltage until the desired pulse length is reached (T2 in the graph). The following table shows the possible holding voltages and power consumption for our standard 12 and 24 VDC solenoids.

Rated Voltage	2	-way	3-way		
(VDC)	Hold Voltage	Hold Power	Hold Voltage	Hold Power	
24	8 VDC	0.46 watts	12 VDC	1.04 watts	
12	5 VDC	0.44 watts	6 VDC	0.63 watts	



Hold Voltage Graph

Chemical Compatibility Chart*

	Diaphragm Options			Other Wetted Materials		
Chemical	FFKM	or	EPDM	PEEK		
DI Water	1		1	1		
Methanol	1		1	1		
Isopropanol	1		1	1		
Ethanol	1		1	1		
Acetonitrile	1		1	1		
Tetrahydrofuran	1		4	1		
Toluene	1		4	1		
Organic Acids - Dilute	1		1	1		
Non Organic Acids - Dilute	1		1	1		
Bases - Dilute	1		1	1		
Saline	1		1	1		
Bleach 12%	2		1	1		
Sodium Hydroxide 20%	1		1	1		

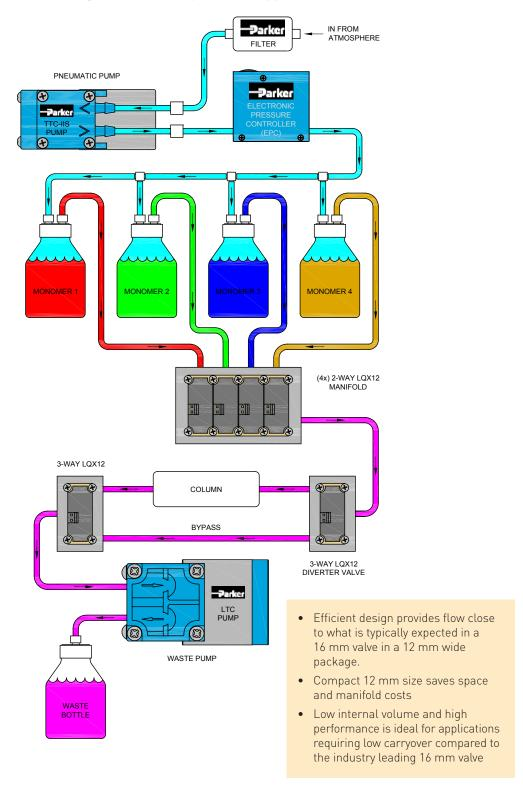
^{*}The above is an Abbreviated Chemical Compatibility Chart. Please consult factory for a complete list.

	COMPATIBILITY LEGEND					
1	EXCELLENT	Minimal or no effect				
2	GOOD	Possible swelling and/or loss of physical properties				
3	DOUBTFUL	Moderate or severe swelling and loss of physical properties				
4	NOT RECOMMENDED	Severe effect and should not be considered				



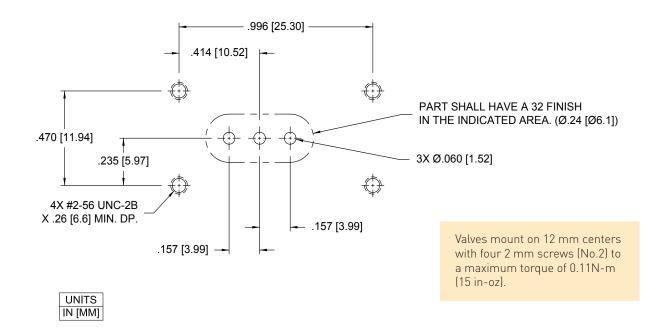
Typical Flow Diagram

Oligonucleotide Synthesis Application





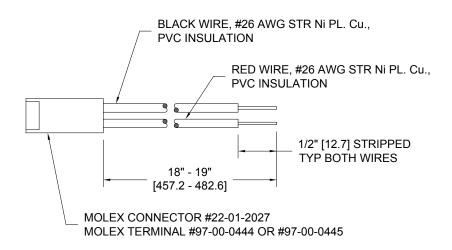
Recommended LQX Valve Mounting



Accessories

LQX12 18" (46 cm) Cable Assembly

LQX-0001-290-001





Ordering Information

Valve Type	Seal Material	Pressure	Voltage	Electrical Connection	Porting	Part Number
			12V	2.54mm male pins	Manifold Mount	LQX12-2W12FFFS-000
					1/4 - 28	LQX12-2W12FF48-000
				Flying leads	Manifold Mount	LQX12-2W12FFFS-001
	FFKM	Vac-50psig (3.4 bar)			1/4 - 28	LQX12-2W12FF48-001
	T F KIVI		24V	2.54mm male pins	Manifold Mount	LQX12-2W24FFFS-000
					1/4 - 28	LQX12-2W24FF48-000
				Flying leads	Manifold Mount	LQX12-2W24FFFS-001
2- Way NC					1/4 - 28	LQX12-2W24FF48-001
2- Way NO			12V	2.54mm male pins	Manifold Mount	LQX12-2W12EPFS-000
				2.54mm male pins	1/4 - 28	LQX12-2W12EP48-000
			12 V	Elvino la cala	Manifold Mount	LQX12-2W12EPFS-001
	EPDM	Vac-40psig (2.8		Flying leads	1/4 - 28	LQX12-2W12EP48-001
	EFDIVI	bar)	24V	2.54mm male pins	Manifold Mount	LQX12-2W24EPFS-000
				2.54mm maie pins	1/4 - 28	LQX12-2W24EP48-000
				Flying leads	Manifold Mount	LQX12-2W24EPFS-001
				Figing leads	1/4 - 28	LQX12-2W24EP48-001
	FFKM	Vac-50psig (3.4 bar)	12V	2.54mm male pins	Manifold Mount	LQX12-3W12FFFS-000
					1/4 - 28	LQX12-3W12FF48-000
				Flying leads	Manifold Mount	LQX12-3W12FFFS-001
					1/4 - 28	LQX12-3W12FF48-001
			24V	2.54mm male pins	Manifold Mount	LQX12-3W24FFFS-000
					1/4 - 28	LQX12-3W24FF48-000
				Elving lands	Manifold Mount	LQX12-3W24FFFS-001
3-Way				Flying leads	1/4 - 28	LQX12-3W24FF48-001
3-vvay	EPDM	Vac-40psig (2.8 bar)	12V	2.54mm male pins	Manifold Mount	LQX12-3W12EPFS-000
					1/4 - 28	LQX12-3W12EP48-000
				Flying leads	Manifold Mount	LQX12-3W12EPFS-001
					1/4 - 28	LQX12-3W12EP48-001
			24V	2.54mm male pins	Manifold Mount	LQX12-3W24EPFS-000
					1/4 - 28	LQX12-3W24EP48-100
				Flying leads	Manifold Mount	LQX12-3W24EPFS-001
					1/4 - 28	LQX12-3W24EP48-101

NOTE: In order to provide the best possible solution for your application, please provide the following requirements when contacting Applications Engineering:



- Media, Inlet & Outlet Pressures
- Minimum Required Flow Rate
- System Supply Voltage
- Media
- Ambient Temperature Range

Please click on the Order On-line button (or go to www.parker.com/precisionfluidics/lqx12) to configure your Liquid X Miniature Diaphragm Isolation Valve. For more detailed information, visit us on the Web, or call 603-595-1500.



Ordering Information

Accessories

LQX-0001-290-001: LQX 18" (46 cm) Cable Assembly

NOTE: In order to provide the best possible solution for your application, please provide the following requirements when contacting Applications Engineering:



PPF-MLV-002/US January 2015

- Media, Inlet & Outlet Pressures
- Minimum Required Flow Rate
- System Supply Voltage
- Media
- Ambient Temperature Range

Please click on the Order On-line button (or go to www.parker.com/precisionfluidics/lqx12) to configure your Liquid X Miniature Diaphragm Isolation Valve. For more detailed information, visit us on the Web, or call 603-595-1500.



